

Figure D.1 Baseline & Impact Monitoring – 1-hour Total Suspended Particulates (μg/m³) at AQMS1 between 17 October 2013 and 31 October 2016 during Baseline & Impact Monitoring period. Weather condition within the reporting period varied between sunny to rainy. The overall monitoring results were not affected by weather conditions. Major land-based construction activities included: Construction of Cross Passage Tympanum, Box Culvert Extension, CSM Ground Treatment, Diaphragm Wall Construction, TBM Tunnel Works & Excavation of sub-sea tunnel.

Ref: 0212330_Impact AQM graphs_3rdAnnual_REV a.xlsx



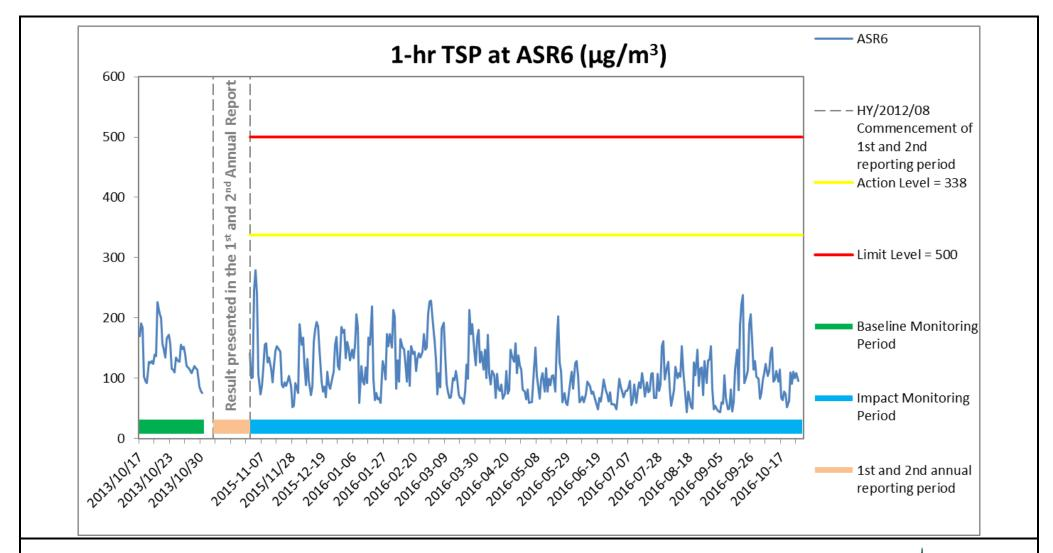


Figure D.2 Baseline & Impact Monitoring – 1-hour Total Suspended Particulates (μg/m³) at AQMS2/ASR6 between 17 October 2013 and 31 October 2016 during Baseline & Impact Monitoring period. Weather condition within the reporting period varied between sunny to rainy. The overall monitoring results were not affected by weather conditions. Major land-based construction activities included: Construction of Cross Passage Tympanum, Box Culvert Extension, CSM Ground Treatment, Diaphragm Wall Construction, TBM Tunnel Works & Excavation of sub-sea tunnel.

Ref: 0212330_Impact AQM graphs_3rdAnnual_REV a.xlsx



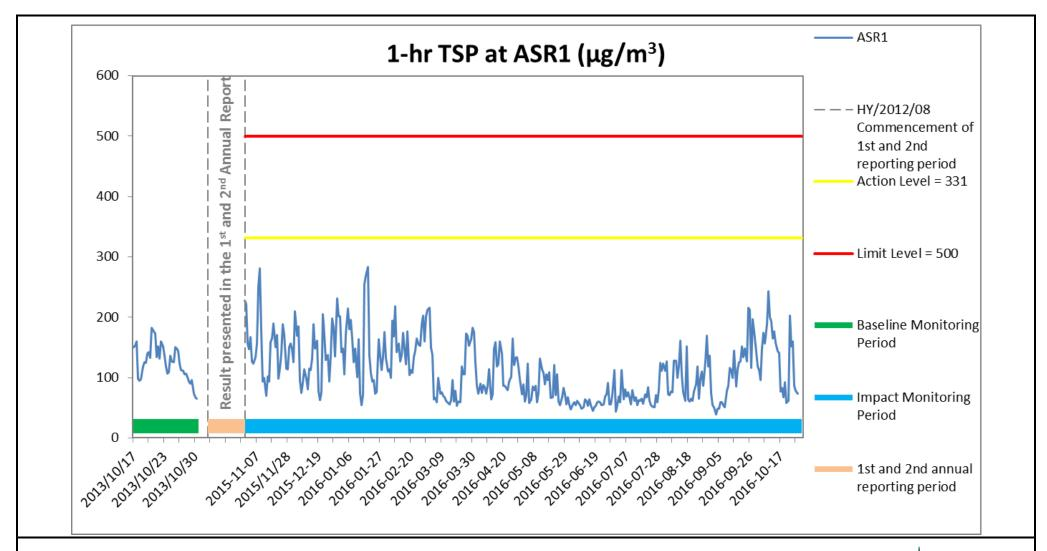


Figure D.3 Baseline & Impact Monitoring – 1-hour Total Suspended Particulates (μg/m³) at ASR1 between 17 October 2013 and 31 October 2016 during Baseline & Impact Monitoring period. Weather condition within the reporting period varied between sunny to rainy. The overall monitoring results were not affected by weather conditions. Major land-based construction activities included: Construction of Cross Passage Tympanum, Box Culvert Extension, CSM Ground Treatment, Diaphragm Wall Construction, TBM Tunnel Works & Excavation of sub-sea tunnel.

Ref: 0212330_Impact AQM graphs_3rdAnnual_REV a.xlsx



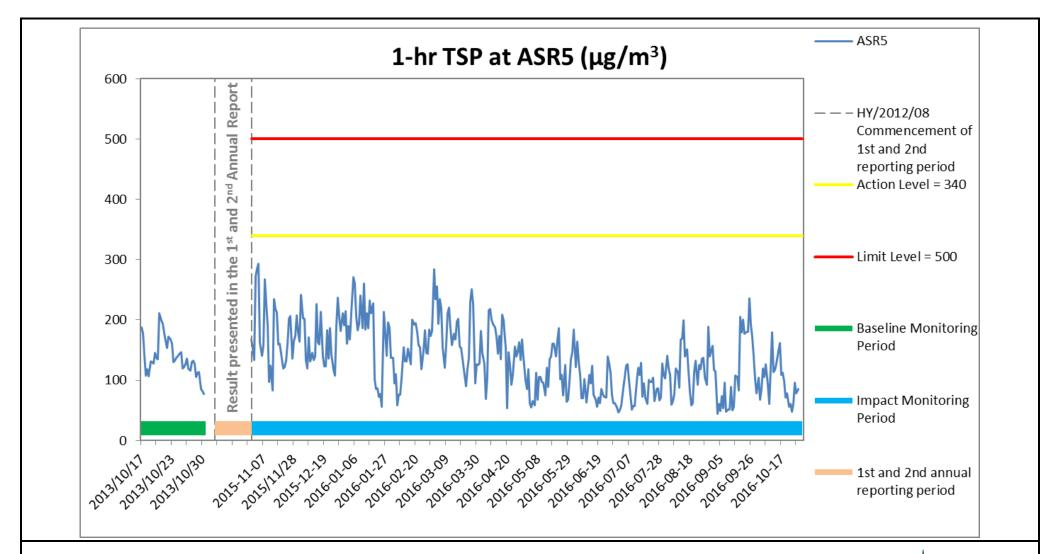


Figure D.4 Baseline & Impact Monitoring – 1-hour Total Suspended Particulates (μg/m³) at ASR5 between 17 October 2013 and 31 October 2016 during Baseline & Impact Monitoring period. Weather condition within the reporting period varied between sunny to rainy. The overall monitoring results were not affected by weather conditions. Major land-based construction activities included: Construction of Cross Passage Tympanum, Box Culvert Extension, CSM Ground Treatment, Diaphragm Wall Construction, TBM Tunnel Works & Excavation of sub-sea tunnel.

Ref: 0212330_Impact AQM graphs_3rdAnnual_REV a.xlsx



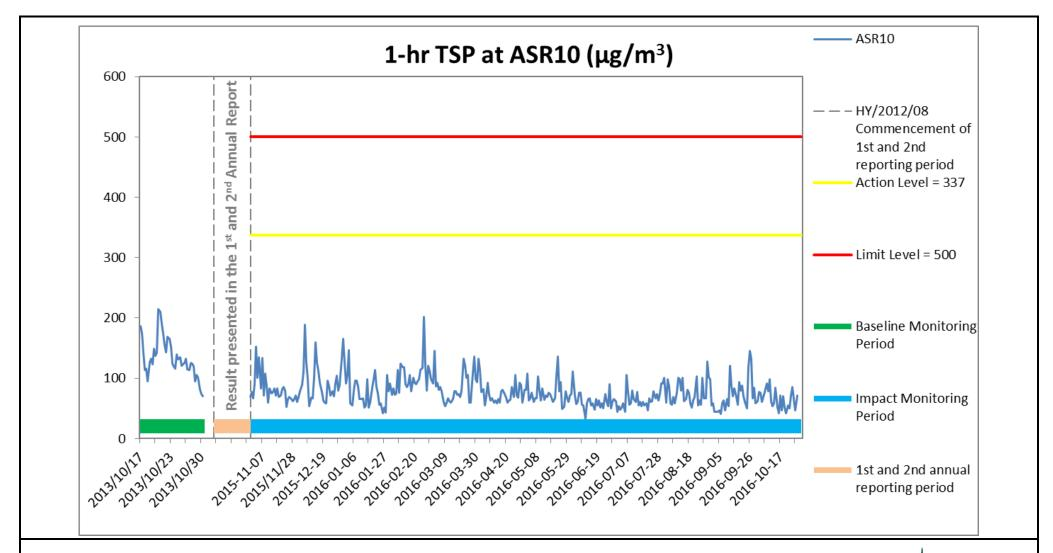


Figure D.5 Baseline & Impact Monitoring – 1-hour Total Suspended Particulates (μg/m³) at ASR10 between 17 October 2013 and 31 October 2016 during Baseline & Impact Monitoring period. Weather condition within the reporting period varied between sunny to rainy. The overall monitoring results were not affected by weather conditions. Major land-based construction activities included: Construction of Cross Passage Tympanum, Box Culvert Extension, CSM Ground Treatment, Diaphragm Wall Construction, TBM Tunnel Works & Excavation of sub-sea tunnel.

Ref: 0212330_Impact AQM graphs_3rdAnnual_REV a.xlsx



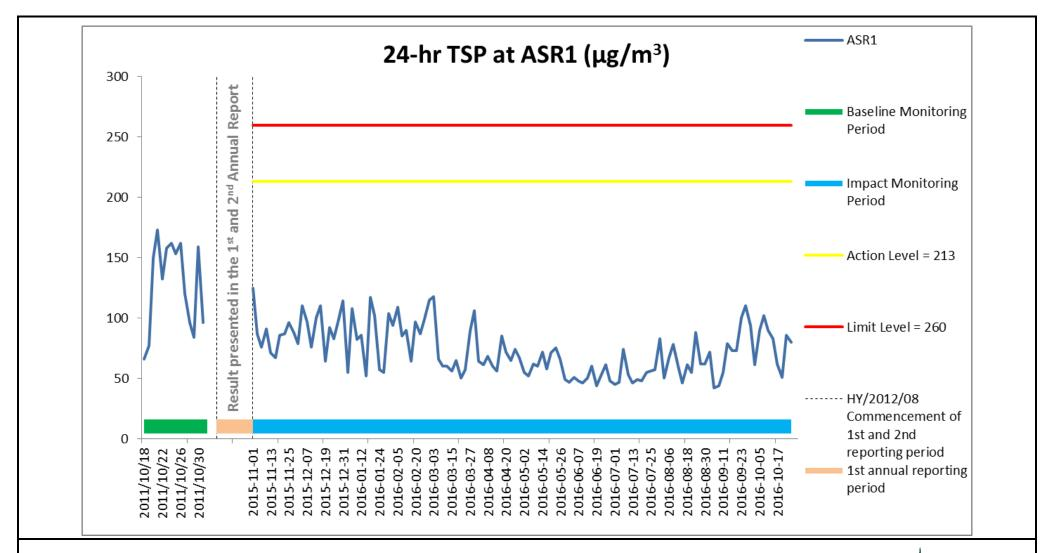


Figure D.6 Baseline & Impact Monitoring – 24-hour Total Suspended Particulates (μg/m³) at ASR1 between 17 October 2013 and 31 October 2016 during Baseline & Impact Monitoring period. Weather condition within the reporting period varied between sunny to rainy. The overall monitoring results were not affected by weather conditions. Major land-based construction activities included: Construction of Cross Passage Tympanum, Box Culvert Extension, CSM Ground Treatment, Diaphragm Wall Construction, TBM Tunnel Works & Excavation of sub-sea tunnel.

Ref: 0212330_Impact AQM graphs_3rdAnnual_REV a.xlsx



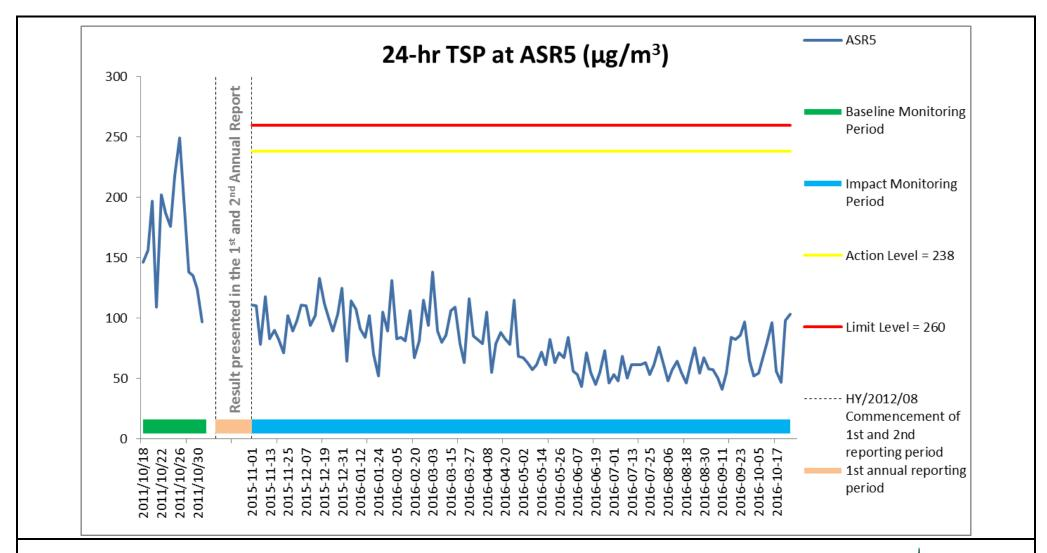


Figure D.7 Baseline & Impact Monitoring – 24-hour Total Suspended Particulates (μg/m³) at ASR5 between 17 October 2013 and 31 October 2016 during Baseline & Impact Monitoring period. Weather condition within the reporting period varied between sunny to rainy. The overall monitoring results were not affected by weather conditions. Major land-based construction activities included: Construction of Cross Passage Tympanum, Box Culvert Extension, CSM Ground Treatment, Diaphragm Wall Construction, TBM Tunnel Works & Excavation of sub-sea tunnel.

Ref: 0212330_Impact AQM graphs_3rdAnnual_REV a.xlsx



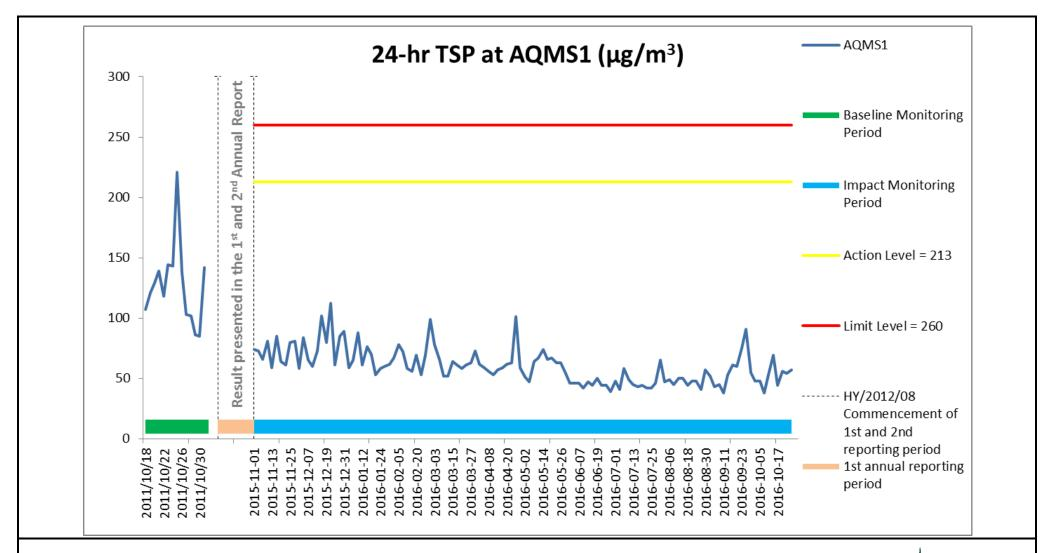


Figure D.8 Baseline & Impact Monitoring – 24-hour Total Suspended Particulates (μg/m³) at AQMS1 between 17 October 2013 and 31 October 2016 during Baseline & Impact Monitoring period. Weather condition within the reporting period varied between sunny to rainy. The overall monitoring results were not affected by weather conditions. Major land-based construction activities included: Construction of Cross Passage Tympanum, Box Culvert Extension, CSM Ground Treatment, Diaphragm Wall Construction, TBM Tunnel Works & Excavation of sub-sea tunnel.

Ref: 0212330_Impact AQM graphs_3rdAnnual_REV a.xlsx



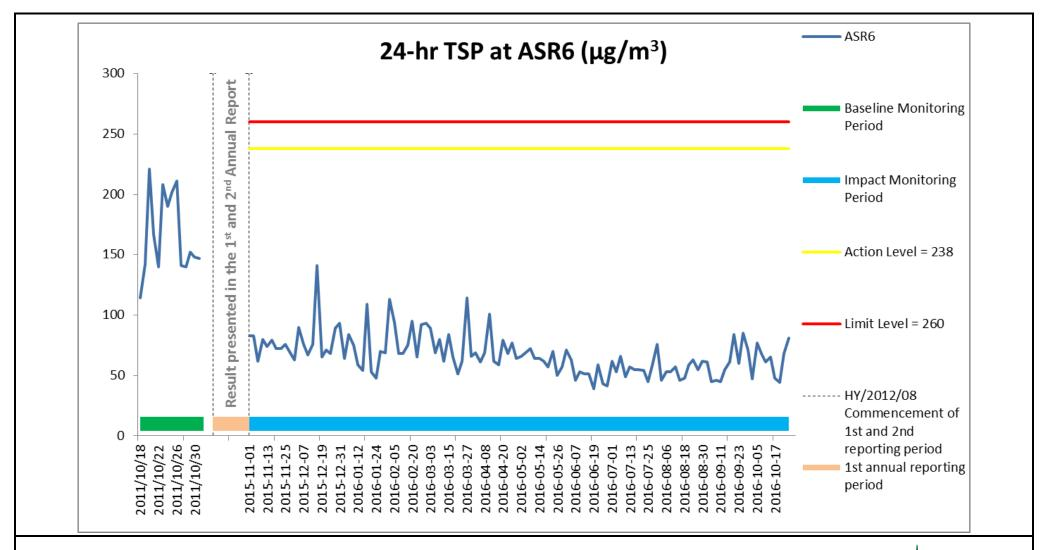


Figure D.9 Baseline & Impact Monitoring – 24-hour Total Suspended Particulates (μg/m³) at AQMS2/ASR6 between 17 October 2013 and 31 October 2016 during Baseline & Impact Monitoring period. Weather condition within the reporting period varied between sunny to rainy. The overall monitoring results were not affected by weather conditions. Major land-based construction activities included: Construction of Cross Passage Tympanum, Box Culvert Extension, CSM Ground Treatment, Diaphragm Wall Construction, TBM Tunnel Works & Excavation of sub-sea tunnel.

Ref: 0212330_Impact AQM graphs_3rdAnnual_REV a.xlsx



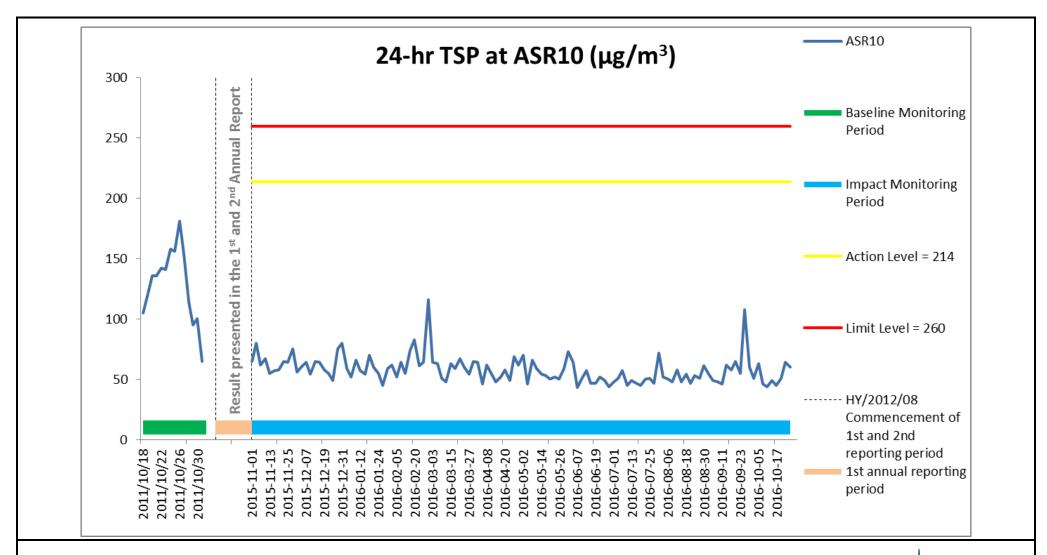


Figure D.10 Baseline & Impact Monitoring – 24-hour Total Suspended Particulates (μg/m³) at ASR10 between 17 October 2013 and 31 October 2016 during Baseline & Impact Monitoring period. Weather condition within the reporting period varied between sunny to rainy. The overall monitoring results were not affected by weather conditions. Major land-based construction activities included: Construction of Cross Passage Tympanum, Box Culvert Extension, CSM Ground Treatment, Diaphragm Wall Construction, TBM Tunnel Works & Excavation of sub-sea tunnel.

Ref: 0212330_Impact AQM graphs_3rdAnnual_REV a.xlsx

