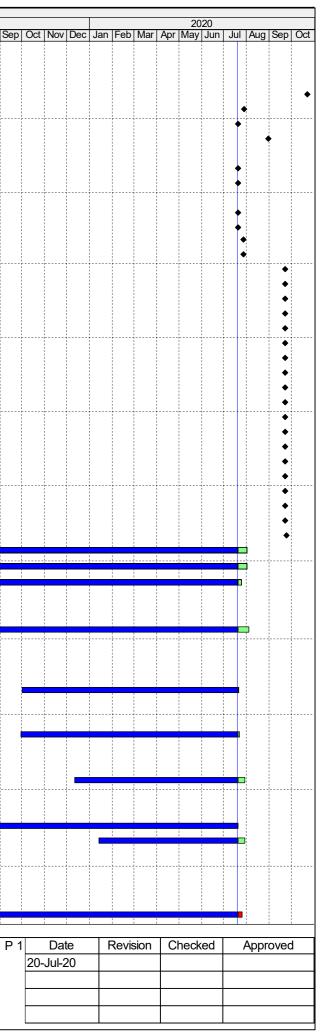
Appendix B

Construction Programme

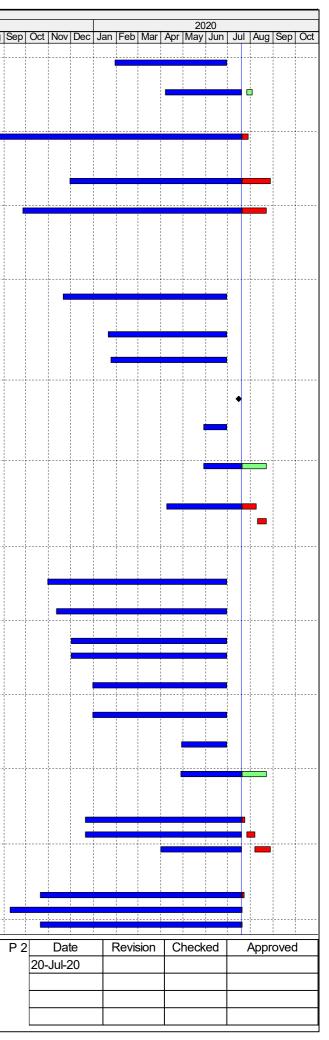
	Activity	Duration (Days)	Duration % Complete
		(Days)	Complete
HY2017/10 - Works Programr	ne Three Month Rolling Programme 20-Jul-20		
Contract Dates			
Key Dates			
KD08	KD08 - All Other Works for Tunnel Comissioning & Opening	0	0%
KD09	KD09 - C&ED Building, E&M Works, & FSD Inspection	0	0%
		-	
KD10	KD10 - FSD Building, E&M Works, & FSD Inspection	0	0%
KD11	KD11 - Landscape Soft Works & Trees Protection	0	0%
Portion Possession Dates			
P325	Possession to Portion XXII (Day 483)	0	0%
P335	Possession to Portion XXIII (Day 483)	0	0%
Portion Handover Dates			
H120	Vacate Portion XVIb (KD10+28)	0	0%
		-	
H130	Vacate Portion XVIa (KD10+28)	0	0%
H140	Vacate Portion XVb (KD9+28)	0	0%
H150	Vacate Portion XVa (KD9+28)	0	0%
H160	Vacate Portion XXIa (KD8+28)	0	0%
H170	Vacate Portion XXIb (KD8+28)	0	0%
			0%
H180	Vacate Portion XXII (KD8+28)	0	
H190	Vacate Portion XXIII (KD8+28)	0	0%
H200	Vacate Portion XII (KD8+28)	0	0%
H210	Vacate Portion XIII (KD8+28)	0	0%
H220	Vacate Portion XIV (KD8+28)	0	0%
H230	Vacate Portion XVIIa (KD8+28)	0	0%
H240	Vacate Portion Ve (KD8+28)	0	0%
H250	Vacate Portion Vc (KD8+28)	0	0%
H260	Vacate Portion VIb (KD8+28)	0	0%
H270	Vacate Portion VIII (KD8+28)	0	0%
H280	Vacate Portion XI (KD8+28)	0	0%
H290	Vacate Portion VII (KD8+28)	0	0%
H300	Vacate Portion IX (KD8+28)	0	0%
H310	Vacate Portion X (KD8+28)	0	0%
H320	Vacate Portion XXIc (KD8+28)	0	0%
H330	Vacate Portion WA6 (KD8+28)	0	0%
H340	Vacate Portion XIX (KD11+28)	0	0%
Major Design Submission & A	Annroval		
_Major Material Submission 8			
Drawing Submission & Appro	oval		
Key Date 1 - Toll Control Build	ling (TCB) & TCSS Provision		
ABWF Works (for All)			
ATCB1130	ABWF second fix & final fix	90	85%
	Building, Maintenance Depot, Kiosk N2, TCSS Provision		0070
Administration Building (AD	3)		
ABWF Works (for All)			
		00	98%
AADB1200	ABWF second fix & final fix	90	
AADB1200	ABWF second fix & final fix	90	
AADB1200 Maintenance Depot	ABWF second fix & final fix	90	
AADB1200 Maintenance Depot ABWF Works (for All)			
AADB1200 Maintenance Depot	ABWF second fix & final fix ABWF second fix & final fix	80	97%
AADB1200 Maintenance Depot ABWF Works (for All) AMD1070	ABWF second fix & final fix		97%
AADB1200 Maintenance Depot ABWF Works (for All) AMD1070 Key Date 6 - E&M Works for A			97%
AADB1200 Maintenance Depot ABWF Works (for All) AMD1070 Key Date 6 - E&M Works for <i>n</i> Remaining Works	ABWF second fix & final fix Administration Building, Maintenance Depot, North Vent Building, Kiosk N2	80	
AADB1200 Maintenance Depot ABWF Works (for All) AMD1070 Key Date 6 - E&M Works for A Remaining Works KD6-OSW-1000	ABWF second fix & final fix Administration Building, Maintenance Depot, North Vent Building, Kiosk N2 Remaining Works (Non FSI related)		97% 80%
AADB1200 Maintenance Depot ABWF Works (for All) AMD1070 Key Date 6 - E&M Works for A Remaining Works	ABWF second fix & final fix Administration Building, Maintenance Depot, North Vent Building, Kiosk N2 Remaining Works (Non FSI related)	80	
AADB1200 Maintenance Depot ABWF Works (for All) AMD1070 Key Date 6 - E&M Works for A Remaining Works KD6-OSW-1000 Key Date 3 - Satellite Control	ABWF second fix & final fix Administration Building, Maintenance Depot, North Vent Building, Kiosk N2 Remaining Works (Non FSI related)	80	
AADB1200 Maintenance Depot ABWF Works (for All) AMD1070 Key Date 6 - E&M Works for A Remaining Works KD6-OSW-1000 Key Date 3 - Satellite Control ABWF Works (for All)	ABWF second fix & final fix Administration Building, Maintenance Depot, North Vent Building, Kiosk N2 Remaining Works (Non FSI related) Building & TCSS Provision	80 42	80%
AADB1200 Maintenance Depot ABWF Works (for All) AMD1070 Key Date 6 - E&M Works for A Remaining Works KD6-OSW-1000 Key Date 3 - Satellite Control ABWF Works (for All) ASCB1020	ABWF second fix & final fix Administration Building, Maintenance Depot, North Vent Building, Kiosk N2 Remaining Works (Non FSI related) Building & TCSS Provision ABWF Works to Plant Rooms G/F	80 42 60	80%
AADB1200 Maintenance Depot ABWF Works (for All) AMD1070 Key Date 6 - E&M Works for A Remaining Works KD6-OSW-1000 Key Date 3 - Satellite Control ABWF Works (for All) ASCB1020 ASCB1070	ABWF second fix & final fix Administration Building, Maintenance Depot, North Vent Building, Kiosk N2 Remaining Works (Non FSI related) Building & TCSS Provision ABWF Works to Plant Rooms G/F ABWF second fix & final fix	80 42	80%
AADB1200 Maintenance Depot ABWF Works (for All) AMD1070 Key Date 6 - E&M Works for A Remaining Works KD6-OSW-1000 Key Date 3 - Satellite Control ABWF Works (for All) ASCB1020 ASCB1070	ABWF second fix & final fix Administration Building, Maintenance Depot, North Vent Building, Kiosk N2 Remaining Works (Non FSI related) Building & TCSS Provision ABWF Works to Plant Rooms G/F	80 42 60	80%
AADB1200 Maintenance Depot ABWF Works (for All) AMD1070 Key Date 6 - E&M Works for Remaining Works KD6-OSW-1000 Key Date 3 - Satellite Control ABWF Works (for All) ASCB1020 ASCB1070 Key Date 5 - E&M Works for	ABWF second fix & final fix Administration Building, Maintenance Depot, North Vent Building, Kiosk N2 Remaining Works (Non FSI related) Building & TCSS Provision ABWF Works to Plant Rooms G/F ABWF second fix & final fix	80 42 60	80%
AADB1200 Maintenance Depot ABWF Works (for All) AMD1070 Key Date 6 - E&M Works for All Remaining Works KD6-OSW-1000 Key Date 3 - Satellite Control ABWF Works (for All) ASCB1020 ASCB1020 Key Date 5 - E&M Works for E&M Works for TCB	ABWF second fix & final fix Administration Building, Maintenance Depot, North Vent Building, Kiosk N2 Remaining Works (Non FSI related) Building & TCSS Provision ABWF Works to Plant Rooms G/F ABWF second fix & final fix	80 42 60	80%
AADB1200 Maintenance Depot ABWF Works (for All) AMD1070 Key Date 6 - E&M Works for All Remaining Works KD6-OSW-1000 Key Date 3 - Satellite Control ABWF Works (for All) ASCB1020 ASCB1020 Key Date 5 - E&M Works for E&M Works for TCB Installation	ABWF second fix & final fix Administration Building, Maintenance Depot, North Vent Building, Kiosk N2 Remaining Works (Non FSI related) Building & TCSS Provision ABWF Works to Plant Rooms G/F ABWF second fix & final fix	80 42 60	80%
AADB1200 Maintenance Depot ABWF Works (for All) AMD1070 Key Date 6 - E&M Works for All Remaining Works KD6-OSW-1000 Key Date 3 - Satellite Control ABWF Works (for All) ASCB1020 ASCB1020 Key Date 5 - E&M Works for E&M Works for TCB	ABWF second fix & final fix Administration Building, Maintenance Depot, North Vent Building, Kiosk N2 Remaining Works (Non FSI related) Building & TCSS Provision ABWF Works to Plant Rooms G/F ABWF second fix & final fix	80 42 60	80%

TM-CLKL NORTHERN CONNECTION TUNNEL BUILDINGS, E&M WORKS



	Activity	Duration (Days)	Duration % Complete
T 10 10 11			
Testing and Commissioning TCB-TC1030	Non-Essential T&C	12	100%
Remaining Works for TCB (N		12	10070
	Remaining Works (Non FSI related)	42	85%
Underpass			0070
E&M Works at Underpass			
	Cladding Works	25	68%
Approach Roads		23	0070
Under Portions IX, XI, XX			
	T&C of Roading Lighting	30	0%
			070
Under Portion X			
	T&C of Roading Lighting in portion X	30	0%
Key Date 7 - E&M Works for Sat	tellite Control Building and Kiosks S1&S2		
E&M Works for Satellite Contro	bl Building		
E&M Works			
Installation			
G/F			
SCB-EMGF1200	E&M Installation - PD Plant Rooms - G/F	90	100%
1/F			
SCB-EM1F1050	E&M Installation - Computer Room (TCSS) - 1/F	60	100%
SCB-EM1F1120	E&M Installation - ELV Plant Room - 1/F	70	100%
Lift Installation (L01) SCB-LF1050		0	4000/
	Issuance of lift use permit	0	100%
Testing & Commission in		20	1000/
SCB-TC1030	Non-Essential T&C	30	100%
Remaining Works for SC	P (Non ESI mistod)		
	Remaining Works (Non-FSI related)	42	30%
KD7-0300-1010	Remaining works (Non-FSI related)	42	30%
Kiosk S2			
	FOM words	00	50%
	E&M works	36	50%
	T&C	12	0%
_Key Date 6C - E&M Works for So	outh Ventilation Building		
Installation			
B2/F			
SVB-EMB21110	E&M Installation - PD PaInt Rooms - B2/F	60	100%
B1/F			
	E&M Installation - Elv Plant Rooms - B1/F	48	100%
			10070
G/F		10	40.00/
	E&M Installation - PD Plant Rooms - G/F	40	100%
SVB-EMGF1220	E&M Installation - Elv Plant Rooms - G/F	48	100%
1/F			
SVB-EM1F1280	E&M Installation - ELV Plant Rooms - 1/F	50	100%
2/F			
	E&M Installation - PD Plant Rooms - 2/F	40	100%
	Non-Essential T&C	30	100%
Testing & Commissioning			100 %
SVB-TC1040			
SVB-TC1040 Remaining Works for SVB (Non-	r-FSI related)		200/_
SVB-TC1040 Remaining Works for SVB (Non-		42	30%
SVB-TC1040 Remaining Works for SVB (Non-	+FSI related) Remaining Works (Non-FSI related)	42	30%
SVB-TC1040 Remaining Works for SVB (Non- KD6C-OSW-1000 Key Date 6A - E&M Works for A	+FSI related) Remaining Works (Non-FSI related)	42	30%
SVB-TC1040 Remaining Works for SVB (Non- KD6C-OSW-1000 Key Date 6A - E&M Works for A Approach Roads	rFSI related) Remaining Works (Non-FSI related) pproach Roads at North Side		
SVB-TC1040 Remaining Works for SVB (Non- KD6C-OSW-1000 Key Date 6A - E&M Works for A Approach Roads EAR120	FSI related) Remaining Works (Non-FSI related) pproach Roads at North Side Road Lighting Cabling	50	90%
SVB-TC1040 Remaining Works for SVB (Non- KD6C-OSW-1000 Key Date 6A - E&M Works for A Approach Roads EAR120 EAR130	+FSI related) Remaining Works (Non-FSI related) pproach Roads at North Side Road Lighting Cabling Road Ligting Installation & Termination	50 50	90% 80%
SVB-TC1040 Remaining Works for SVB (Non- KD6C-OSW-1000 Key Date 6A - E&M Works for A Approach Roads EAR120 EAR130 EAR140	FSI related) Remaining Works (Non-FSI related) pproach Roads at North Side Road Lighting Cabling Road Ligting Installation & Termination T&C & Miscellaneous Works for Statutory Inspection	50	90%
SVB-TC1040 Remaining Works for SVB (Non KD6C-OSW-1000 Key Date 6A - E&M Works for A Approach Roads EAR120 EAR130 EAR140 Key Date 10 - FSD Building Struct	FSI related) Remaining Works (Non-FSI related) pproach Roads at North Side Road Lighting Cabling Road Ligting Installation & Termination T&C & Miscellaneous Works for Statutory Inspection	50 50	90% 80%
SVB-TC1040 Remaining Works for SVB (Non KD6C-OSW-1000 Key Date 6A - E&M Works for A Approach Roads EAR120 EAR130 EAR140 Key Date 10 - FSD Building Struct ABWF Works	FSI related) Remaining Works (Non-FSI related) pproach Roads at North Side Road Lighting Cabling Road Ligting Installation & Termination T&C & Miscellaneous Works for Statutory Inspection cture & E&M Works	50 50 12	90% 80% 0%
SVB-TC1040 Remaining Works for SVB (Non- KD6C-OSW-1000 Key Date 6A - E&M Works for A Approach Roads EAR120 EAR130 EAR130 EAR140 Key Date 10 - FSD Building Struct ABWF Works AFSD1010	FSI related) Remaining Works (Non-FSI related) pproach Roads at North Side Road Lighting Cabling Road Lighting Installation & Termination T&C & Miscellaneous Works for Statutory Inspection cture & E&M Works Door and Window Frames	50 50 12	90% 80% 0% 80%
SVB-TC1040 Remaining Works for SVB (Non- KD6C-OSW-1000 Key Date 6A - E&M Works for A Approach Roads EAR120 EAR130 EAR130 EAR140 Key Date 10 - FSD Building Struct ABWF Works AFSD1010	FSI related) Remaining Works (Non-FSI related) pproach Roads at North Side Road Lighting Cabling Road Ligting Installation & Termination T&C & Miscellaneous Works for Statutory Inspection cture & E&M Works	50 50 12	90% 80% 0%
SVB-TC1040 Remaining Works for SVB (Non- KD6C-OSW-1000 Key Date 6A - E&M Works for A Approach Roads EAR120 EAR130 EAR140 Key Date 10 - FSD Building Struct ABWF Works AFSD1010 AFSD1020	FSI related) Remaining Works (Non-FSI related) pproach Roads at North Side Road Lighting Cabling Road Lighting Installation & Termination T&C & Miscellaneous Works for Statutory Inspection cture & E&M Works Door and Window Frames	50 50 12	90% 80% 0% 80%

TM-CLKL NORTHERN CONNECTION TUNNEL BUILDINGS, E&M WORKS



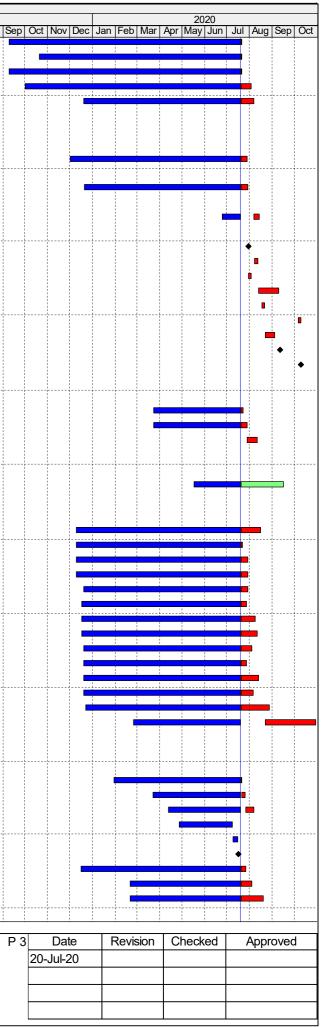
	Activity	Duration (Days)	Duration % Complete			
AFSD1030	ABWF Works to Office and Corridors G/F	124	99%			
AFSD1031	ABWF Works to Office and Corridors 1/F	124	99%			
AFSD1040	ABWF Works to Toilets G/F	136	99%			
AFSD1060	SD1060 External Cladding and Wall Plastering					
AFSD1070	ABWF second fix & final fix	73	78%			
&M Works						
Installation G/F						
FSDB-EMGF1160	E&M Installation - Elv Plant Rooms - G/F	50	85%			
1/F FSDB-EM1F1140	E&M Installation - PD Plant Rooms - 1/F	60	85%			
Testing and Commissioning						
FSDB-TC1030	Non-Essential T&C	30	80%			
Statutory Inspections and a						
FSDB-SI1040	Submit WWO46 Part IV for PD	0	0%			
FSDB-SI1060	WSD inspection of Plumbing Installation (PL)	4	0%			
FSDB-SI1070	WSD inspection of Plumbing Installation (FS)	4	0%			
FSDB-SI1080	Water Samples Test	24	0%			
FSDB-SI1090	Obtain Water Certificate and water supply connection - FS	4	0%			
FSDB-SI1100	Obtain Water Certificate and water supply connection - PL	4	0%			
FSDB-SI1120	FSD Inspection	12	0%			
FSDB-SI1130	Obtain FSI Certificate FS 172	0	0%			
FSDB-SI1140	KD10 Achieved	0	0%			
	Approach Roads at South Side					
Approach Roads EAR180	Road Lighting Cabling (VIa)	18	80%			
	Road Lighting Cabling (Via) Road Lighting Installation & Termination	18	60%			
		10	007			
EAR190		12	0%			
EAR200	T&C	12	0%			
EAR200	T&C	12	0%			
EAR200 unnel Remaining Works for Tunne	T&C el (CH2500 - 1800)					
EAR200 unnel Remaining Works for Tunne A1010	T&C el (CH2500 - 1800) Remaining Works (Non FSI related)	98				
EAR200 unnel Remaining Works for Tunne A1010 r Date 9 - C&ED Building & B	T&C el (CH2500 - 1800) Remaining Works (Non FSI related)					
EAR200 unnel Remaining Works for Tunne A1010 r Date 9 - C&ED Building & B	T&C el (CH2500 - 1800) Remaining Works (Non FSI related)		0% 48.98% 50%			
EAR200 unnel Remaining Works for Tunne A1010 r Date 9 - C&ED Building & B BWF Works	T&C el (CH2500 - 1800) Remaining Works (Non FSI related) &M Works	98	48.98% 50%			
EAR200 unnel Remaining Works for Tunne A1010 r Date 9 - C&ED Building & E ABWF Works ACED1010	T&C el (CH2500 - 1800) Remaining Works (Non FSI related) &M Works Door and Window Frames	98	48.98% 50% 95%			
EAR200 unnel Remaining Works for Tunne A1010 r Date 9 - C&ED Building & E ABWF Works ACED1010 ACED1020	T&C I (CH2500 - 1800) Remaining Works (Non FSI related) E&M Works Door and Window Frames ABWF Works to Plant Rooms G/F	98 48 60	48.98% 50% 95% 85%			
EAR200 unnel Remaining Works for Tunne A1010 Date 9 - C&ED Building & E BWF Works ACED1010 ACED1020 ACED1021 ACED1022	T&C T&C (CH2500 - 1800) Remaining Works (Non FSI related) E&M Works Door and Window Frames ABWF Works to Plant Rooms G/F ABWF Works to Plant Rooms 1/F ABWF Works to Plant Rooms 2/F	98 98 48 60 60	48.98% 50% 95% 85% 85%			
EAR200 iunnel Remaining Works for Tunne A1010 / Date 9 - C&ED Building & E MWF Works ACED1010 ACED1020 ACED1021	T&C I (CH2500 - 1800) Remaining Works (Non FSI related) E&M Works Door and Window Frames ABWF Works to Plant Rooms G/F ABWF Works to Plant Rooms 1/F	98 48 60 60 60	48.98% 50% 95% 85% 85% 85%			
EAR200 iunnel Remaining Works for Tunne A1010 / Date 9 - C&ED Building & B ACED1010 ACED1020 ACED1021 ACED1022 ACED1023	T&C T&C I (CH2500 - 1800) Remaining Works (Non FSI related) E&M Works Door and Window Frames ABWF Works to Plant Rooms G/F ABWF Works to Plant Rooms 1/F ABWF Works to Plant Rooms 2/F ABWF Works to Plant Rooms 3/F	98 98 48 60 60 60 60 60	48.98% 50% 95% 85% 85% 85% 95%			
EAR200 unnel Remaining Works for Tunne A1010 7 Date 9 - C&ED Building & B BWF Works ACED1010 ACED1020 ACED1021 ACED1022 ACED1023 ACED1030	T&C T&C Remaining Works (Non FSI related) E&M Works Door and Window Frames ABWF Works to Plant Rooms G/F ABWF Works to Plant Rooms 1/F ABWF Works to Plant Rooms 2/F ABWF Works to Plant Rooms 3/F ABWF Works to Office and Corridors G/F	98 98 48 60 60 60 60 60 133	48.98% 50% 95% 85% 85% 95% 85%			
EAR200 unnel Remaining Works for Tunne A1010 / Date 9 - C&ED Building & B WF Works ACED1010 ACED1020 ACED1021 ACED1022 ACED1023 ACED1030 ACED1031 ACED1032	T&C T&C (CH2500 - 1800) Remaining Works (Non FSI related) CM Works Door and Window Frames ABWF Works to Plant Rooms G/F ABWF Works to Plant Rooms 1/F ABWF Works to Plant Rooms 2/F ABWF Works to Plant Rooms 3/F ABWF Works to Office and Corridors G/F ABWF Works to Office and Corridors 1/F	98 98 48 60 60 60 60 133 118	48.98% 50% 95% 85% 85% 95% 85% 85%			
EAR200 unnel Remaining Works for Tunne A1010 / Date 9 - C&ED Building & B WF Works ACED1010 ACED1020 ACED1021 ACED1022 ACED1023 ACED1030 ACED1031	T&C el (CH2500 - 1800) Remaining Works (Non FSI related) E&M Works Door and Window Frames ABWF Works to Plant Rooms G/F ABWF Works to Plant Rooms 1/F ABWF Works to Plant Rooms 2/F ABWF Works to Plant Rooms 3/F ABWF Works to Office and Corridors G/F ABWF Works to Office and Corridors 1/F ABWF Works to Office and Corridors 2/F	98 98 48 60 60 60 60 133 118 118 130	48.98% 50% 95% 85% 85% 95% 85% 85% 85% 85%			
EAR200 unnel Remaining Works for Tunne A1010 / Date 9 - C&ED Building & B WF Works ACED1010 ACED1020 ACED1021 ACED1022 ACED1023 ACED1030 ACED1031 ACED1032 ACED1033	T&C T&C (CH2500 - 1800) Remaining Works (Non FSI related) E&M Works Door and Window Frames ABWF Works to Plant Rooms G/F ABWF Works to Plant Rooms 1/F ABWF Works to Plant Rooms 2/F ABWF Works to Plant Rooms 3/F ABWF Works to Office and Corridors G/F ABWF Works to Office and Corridors 1/F ABWF Works to Office and Corridors 2/F ABWF Works to Office and Corridors 2/F ABWF Works to Office and Corridors 2/F ABWF Works to Office and Corridors 3/F	98 98 48 60 60 60 60 133 118 118 130 92	48.98% 50% 95% 85% 85% 85% 85% 85% 85% 85% 85% 85%			
EAR200 unnel Remaining Works for Tunne A1010 / Date 9 - C&ED Building & E BWF Works ACED1010 ACED1020 ACED1021 ACED1022 ACED1023 ACED1030 ACED1031 ACED1032 ACED1033 ACED1033 ACED1040 ACED1041	T&C el (CH2500 - 1800) Remaining Works (Non FSI related) 84M Works Door and Window Frames ABWF Works to Plant Rooms G/F ABWF Works to Plant Rooms 1/F ABWF Works to Plant Rooms 2/F ABWF Works to Plant Rooms 3/F ABWF Works to Office and Corridors G/F ABWF Works to Office and Corridors 1/F ABWF Works to Office and Corridors 2/F ABWF Works to Office and Corridors 3/F ABWF Works to Office and Corridors 3/F ABWF Works to Toilets G/F ABWF Works to Toilets 2/F	98 48 60 60 60 60 133 118 130 92 92 142	48.98% 50% 95% 85% 85% 85% 85% 85% 85% 85% 85% 85% 8			
EAR200 unnel Remaining Works for Tunne A1010 / Date 9 - C&ED Building & E BWF Works ACED1010 ACED1020 ACED1021 ACED1022 ACED1023 ACED1030 ACED1031 ACED1032 ACED1033 ACED1034 ACED1041 ACED1042	T&C Image: Ima	98 98 48 60 60 60 60 133 118 130 92 92 142	48.98% 50% 95% 85% 85% 85% 85% 85% 85% 85% 85% 85% 8			
EAR200 unnel Remaining Works for Tunne A1010 / Date 9 - C&ED Building & E BWF Works ACED1010 ACED1020 ACED1021 ACED1022 ACED1023 ACED1030 ACED1031 ACED1032 ACED1033 ACED1033 ACED1040 ACED1041	T&C el (CH2500 - 1800) Remaining Works (Non FSI related) 84M Works Door and Window Frames ABWF Works to Plant Rooms G/F ABWF Works to Plant Rooms 1/F ABWF Works to Plant Rooms 2/F ABWF Works to Plant Rooms 3/F ABWF Works to Office and Corridors G/F ABWF Works to Office and Corridors 1/F ABWF Works to Office and Corridors 2/F ABWF Works to Office and Corridors 3/F ABWF Works to Office and Corridors 3/F ABWF Works to Toilets G/F ABWF Works to Toilets 2/F	98 48 60 60 60 60 133 118 130 92 142 142 142 98	48.98% 50% 95% 85% 85% 95% 85% 85% 85% 85% 85% 85% 85% 85% 85% 8			
EAR200 unnel Remaining Works for Tunne A1010 Date 9 - C&ED Building & B BWF Works ACED1010 ACED1020 ACED1021 ACED1022 ACED1023 ACED1030 ACED1030 ACED1031 ACED1032 ACED1033 ACED1033 ACED1040 ACED1041 ACED1042 ACED1060 ACED1070	T&C el (CH2500 - 1800) Remaining Works (Non FSI related) 8.M Works Door and Window Frames ABWF Works to Plant Rooms G/F ABWF Works to Plant Rooms 1/F ABWF Works to Plant Rooms 2/F ABWF Works to Plant Rooms 3/F ABWF Works to Plant Rooms 3/F ABWF Works to Office and Corridors G/F ABWF Works to Office and Corridors 1/F ABWF Works to Office and Corridors 3/F ABWF Works to Office and Corridors 3/F ABWF Works to Toilets G/F ABWF Works to Toilets G/F ABWF Works to Toilets 3/F ABWF Works to Toilets 3/F External Cladding and Wall Plastering	98 98 48 60 60 60 60 133 133 118 130 92 142 142 98 98 97	48.98% 50% 95% 85% 85% 95% 85% 85% 85% 85% 85% 85% 85% 85% 85% 8			
EAR200 unnel Remaining Works for Tunne A1010 Date 9 - C&ED Building & B BWF Works ACED1010 ACED1020 ACED1021 ACED1022 ACED1023 ACED1033 ACED1033 ACED1033 ACED1033 ACED1040 ACED1041 ACED1042 ACED1060 ACED1070	T&C el (CH2500 - 1800) Remaining Works (Non FSI related) 8.M Works Door and Window Frames ABWF Works to Plant Rooms G/F ABWF Works to Plant Rooms 1/F ABWF Works to Plant Rooms 2/F ABWF Works to Plant Rooms 3/F ABWF Works to Plant Rooms 3/F ABWF Works to Office and Corridors G/F ABWF Works to Office and Corridors 1/F ABWF Works to Office and Corridors 3/F ABWF Works to Office and Corridors 3/F ABWF Works to Toilets G/F ABWF Works to Toilets G/F ABWF Works to Toilets 3/F ABWF Works to Toilets 3/F External Cladding and Wall Plastering	98 98 48 60 60 60 60 133 133 118 130 92 142 142 98 98 97	48.98% 50% 95% 85% 85% 95% 85% 95% 85% 85% 85% 85% 85% 85% 85% 85%			
EAR200	T&C el (CH2500 - 1800) Remaining Works (Non FSI related) 28.M Works Door and Window Frames ABWF Works to Plant Rooms G/F ABWF Works to Plant Rooms 1/F ABWF Works to Plant Rooms 2/F ABWF Works to Plant Rooms 3/F ABWF Works to Plant Rooms 3/F ABWF Works to Office and Corridors G/F ABWF Works to Office and Corridors 1/F ABWF Works to Office and Corridors 2/F ABWF Works to Toilets G/F ABWF Works to Toilets G/F ABWF Works to Toilets 3/F External Cladding and Wall Plastering ABWF second fix & final fix	98 48 60 60 60 133 133 118 130 92 142 98 98 97 69	48.98% 50% 95% 85% 85% 85% 85% 85% 85% 85% 85% 85% 8			
EAR200	T&C Image: CH2500 - 1800) Remaining Works (Non FSI related) E&M Works Door and Window Frames ABWF Works to Plant Rooms G/F ABWF Works to Plant Rooms 1/F ABWF Works to Plant Rooms 2/F ABWF Works to Plant Rooms 3/F ABWF Works to Plant Rooms 3/F ABWF Works to Office and Corridors G/F ABWF Works to Office and Corridors 1/F ABWF Works to Office and Corridors 3/F ABWF Works to Toilets G/F ABWF Works to Toilets G/F ABWF Works to Toilets 3/F External Cladding and Wall Plastering ABWF second fix & final fix	98 48 60 60 60 133 133 118 130 92 142 142 98 97 69	48.98% 50% 95% 85% 85% 85% 85% 85% 85% 85% 85% 85% 95% 95% 95% 95% 95% 95% 95% 95% 95% 9			
EAR200	T&C Image: CH2500 - 1800) Remaining Works (Non FSI related) E&M Works Door and Window Frames ABWF Works to Plant Rooms G/F ABWF Works to Plant Rooms 1/F ABWF Works to Plant Rooms 2/F ABWF Works to Plant Rooms 3/F ABWF Works to Plant Rooms 3/F ABWF Works to Office and Corridors G/F ABWF Works to Office and Corridors 1/F ABWF Works to Office and Corridors 3/F ABWF Works to Toilets G/F ABWF Works to Toilets G/F ABWF Works to Toilets 3/F External Cladding and Wall Plastering ABWF second fix & final fix E&M Installation - 1st fix - G/F E&M Installation - 2nd fix - G/F	98 98 48 60 60 60 60 133 133 118 130 92 142 142 98 98 97 69 97 69	48.98% 50% 95% 85% 85% 85% 85% 85% 85% 65% 20% 97% 88%			
EAR200	T&C Image: CH2500 - 1800) Remaining Works (Non FSI related) E&M Works Door and Window Frames ABWF Works to Plant Rooms G/F ABWF Works to Plant Rooms 1/F ABWF Works to Plant Rooms 2/F ABWF Works to Plant Rooms 3/F ABWF Works to Plant Rooms 3/F ABWF Works to Office and Corridors G/F ABWF Works to Office and Corridors 1/F ABWF Works to Office and Corridors 3/F ABWF Works to Toilets G/F ABWF Works to Toilets G/F ABWF Works to Toilets 3/F External Cladding and Wall Plastering ABWF second fix & final fix	98 48 60 60 60 133 133 118 130 92 142 142 98 97 69	48.98% 50% 95% 85% 85% 85% 85% 85% 85% 65% 20% 97% 88%			
EAR200	T&C Image: CH2500 - 1800) Remaining Works (Non FSI related) E&M Works Door and Window Frames ABWF Works to Plant Rooms G/F ABWF Works to Plant Rooms 1/F ABWF Works to Plant Rooms 2/F ABWF Works to Plant Rooms 3/F ABWF Works to Plant Rooms 3/F ABWF Works to Office and Corridors G/F ABWF Works to Office and Corridors 1/F ABWF Works to Office and Corridors 3/F ABWF Works to Toilets G/F ABWF Works to Toilets G/F ABWF Works to Toilets 3/F External Cladding and Wall Plastering ABWF second fix & final fix E&M Installation - 1st fix - G/F E&M Installation - 2nd fix - G/F	98 98 48 60 60 60 60 133 133 118 130 92 142 142 98 98 97 69 97 69	48.98% 50% 95% 85% 85% 85% 85% 85% 65% 20% 97% 88% 75%			
EAR200	T&C Image: CH2500 - 1800) Remaining Works (Non FSI related) E&M Works Door and Window Frames ABWF Works to Plant Rooms G/F ABWF Works to Plant Rooms 1/F ABWF Works to Plant Rooms 2/F ABWF Works to Plant Rooms 3/F ABWF Works to Plant Rooms 3/F ABWF Works to Office and Corridors G/F ABWF Works to Office and Corridors 1/F ABWF Works to Office and Corridors 3/F ABWF Works to Toilets G/F ABWF Works to Toilets G/F ABWF Works to Toilets 3/F External Cladding and Wall Plastering ABWF second fix & final fix E&M Installation - 1st fix - G/F E&M Installation - 2nd fix - G/F E&M Installation - Final fix - G/F	98 48 60 60 60 60 133 118 130 92 142 142 142 98 98 97 69 7 69 7 69	48.98%			
EAR200	T&C Image: CH2500 - 1800) Remaining Works (Non FSI related) E&M Works Door and Window Frames ABWF Works to Plant Rooms G/F ABWF Works to Plant Rooms 1/F ABWF Works to Plant Rooms 2/F ABWF Works to Plant Rooms 3/F ABWF Works to Plant Rooms 3/F ABWF Works to Office and Corridors G/F ABWF Works to Office and Corridors 1/F ABWF Works to Office and Corridors 3/F ABWF Works to Toilets G/F ABWF Works to Toilets G/F ABWF Works to Toilets 3/F External Cladding and Wall Plastering ABWF second fix & final fix E&M Installation - 1st fix - G/F E&M Installation - 2nd fix - G/F Installation by CLP - CLP Tx Room - G/F	98 48 60 60 60 60 133 118 130 92 142 142 142 98 98 97 69 7 69 7 69 40 40 40 40 40 82	48.98% 50% 95% 85% 85% 85% 85% 85% 85% 85% 85% 85% 8			
EAR200	T&C I (CH2500 - 1800) Remaining Works (Non FSI related) 58.M Works Door and Window Frames ABWF Works to Plant Rooms G/F ABWF Works to Plant Rooms 1/F ABWF Works to Plant Rooms 2/F ABWF Works to Plant Rooms 3/F ABWF Works to Plant Rooms 3/F ABWF Works to Office and Corridors G/F ABWF Works to Office and Corridors 1/F ABWF Works to Office and Corridors 3/F ABWF Works to Toilets G/F ABWF Works to Toilets 2/F ABWF Works to Toilets 3/F External Cladding and Wall Plastering ABWF second fix & final fix E&M Installation - 1st fix - G/F E&M Installation - 1st fix - G/F Installation by CLP - CLP Tx Room - G/F Wiring Inspection with CLP	98 48 60 60 60 133 118 130 92 142 142 142 98 97 69 97 69 40 40 40 40 82 12	48.98% 50% 95% 85% 85% 85% 85% 85% 85% 85% 85% 85% 8			
EAR200	T&C I (CH2500 - 1800) Remaining Works (Non FSI related) 28.M Works Door and Window Frames ABWF Works to Plant Rooms G/F ABWF Works to Plant Rooms 1/F ABWF Works to Plant Rooms 2/F ABWF Works to Plant Rooms 3/F ABWF Works to Plant Rooms 3/F ABWF Works to Office and Corridors G/F ABWF Works to Office and Corridors 1/F ABWF Works to Office and Corridors 3/F ABWF Works to Toilets G/F ABWF Works to Toilets 3/F External Cladding and Wall Plastering ABWF second fix & final fix E&M Installation - 1st fix - G/F E&M Installation - 2nd fix - G/F Installation by CLP - CLP Tx Room - G/F Wiring Inspection with CLP Power On Energization by CLP	98 98 48 60 60 60 133 133 118 130 92 412 142 142 142 98 97 69 97 69 97 69 97 69	48.98% 50% 95% 85% 85% 85% 85% 85% 65% 20% 97% 88% 75% 100%			

ID

_	20	18	_	_		_						2019					
May	Jun	Jul	Aug	Sep	Oct	Nov	Dec	Jan	Feb	Mar	Apr	May	Jun	Jul	Aug	Sep	
						: : :	: : :			: : :					! !		
						- - 			1	- - 				- - - - -	- 	_	
			1			1 1 1 1 1	1 1 1 1 1		1	1 1 1 1 1	1	1	1 1 1 1	1	1 1 1 1		
						L					L			L			
			1 1 1 1			1 1 1 1 1	5 5 5 5	1	1 1 1 1	1 1 1 1	1 1 1 1	1 1 1 1	1 1 1 1	1 1 1 1	1 1 1 1		
			1 1 1 1			1 1 1 1	1 1 1 1		1	1 1 1 1	1 1 1 1	1 1 1 1	1 1 1 1	: : : :	1 1 1 1	1	
						1 5 1 1 5	1 2 2 1 2		1	1 1 1 1	1 1 1 1		1 1 1 1		5 2 2 5		
						: : :	: : :			: : :			1		1		
						, ; ; ;	, ; ; ;			, ; ; ;			, ; ;				
			-			! !	! !			! !							
			1			1 1 1 1 1	1 1 1 1		1	1 1 1 1	1	1	1	1	1 1 1 1		
						1 1 1 1	1 1 1 1			1 1 1 1	1 1 1 1		1 1 1 1	1 1 1 1	1 1 1		
			1 1 1 1			1 1 1 1	1 1 1 1	1	1	1 1 1 1	1 1 1 1	1 1 1 1	1 1 1 1	: : : :	1 1 1 1	1	
										: : : :							
						5 5 5 7	5 5 5 7			1	1		1	1	1		
			: : :			: : : :	1 1 1 1			: : : :	: : :	: : :	: : :	1	1 1 1 1		
						: : :	1 1 1 1			: : :			1				
			- - - -			: : :	, 1 1 1			: : :		- - - -			: :		
						- - - -				- - - -					1		
						- - - - - -	- - - - - -			- - - - - -							
						1 1 1 1	1 1 1 1			1 1 1 1			1 1 1 1	1 1 1 1	1 1 1		
						: 				: 							
						1 5 5 1	1 1 1 1		1	1 1 1 1	1		1 1 1 1	1 1 1 1	1 1 1 1		
						5 5 5 7	5 5 5 7			5 5 5 7			1		1		
			1 1 1 1			1 1 1 1	1 1 1 1		1	1 1 1 1	1 1 1 1	1 1 1 1	1 1 1 1	: : : :	1 1 1 1	1	
						1 1 1 1	1 1 1 1			1 1 1 1				1			
															1		
						1 1 1	1 1 1			1 1 1 1							
			:			: : : :	1 1 1 1			: : : :	: : :	:	: : :	: : : :	: : :		
			: : :			1 1 1 1	1 1 1 1		1	1 1 1 1	1 1 1 1	: : :	1 1 1 1	1	1 1 1 1		
			 !							 							
			1 1 1 1			1 1 5 1 1	1 1 5 1 1	1	1	1 1 1 1 1	1 1 1 1	: : :	1 1 1 1		1 1 1 1 1		
						1 1 1 1	1 1 1 1			1 1 1 1					1		
						1 1 1 1	1 1 1 1 1			1 1 1 1 1	1 1 1 1		1 1 1 1		5 5 5 5		
						1 1 1 1	1 1 1 1			1 1 1 1					1		
						1 1 1 1	1 1 1 1										
						1 1 1 1	1 1 1 1			1 1 1 1							
			: : :			1 1 1 1 1	5 5 5 5		1	1 1 1 1	1 1 1 1	: : :	1 1 1 1		5 5 5 5		
			L			 				 							
							: : :										
						5 5 5 5	5 5 5 5			1 1 1 1			1 1 1		1		

CONTRACT NO. HY2017/10

TM-CLKL NORTHERN CONNECTION TUNNEL BUILDINGS, E&M WORKS

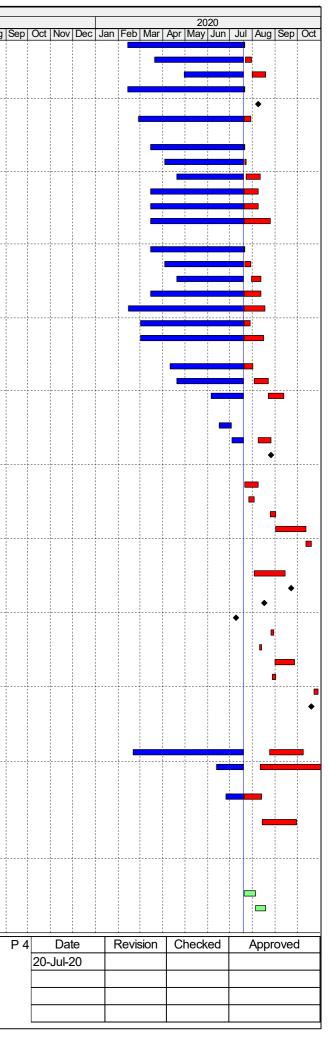


	A otivity	Durnations	Duratia: 0/1
	Activity	Duration	Duration %
		(Days)	Complete
C&EDB-1F1010	E&M Installation - 1st fix - 1/F	40	95%
C&EDB-1F1020	E&M Installation - 2nd fix - 1/F	40	80%
C&EDB-1F1030	E&M Installation - Final fix - 1/F	40	60%
C&EDB-1F1050	E&M Installation - LV Switch Room - 1/F	60	98%
C&EDB-1F1070	Sub-Circuit Power On - LV Switch Room - 1/F	0	0%
C&EDB-1F1090	E&M Installation - Electrical Plant Rooms - 1/F	90	90%
	EQUIVITINSI AII AUDIT - ELECTICAL FIANT ROUTINS - 1/F	90	9076
2/F			
C&EDB-2F1010	E&M Installation - 1st fix - 2/F	40	97%
C&EDB-2F1020	E&M Installation - 2nd fix - 2/F	40	95%
C&EDB-2F1030	E&M Installation - Final fix - 2/F	40	60%
C&EDB-2F1060	E&M Installation - Electrical Plant Rooms - 2/F	90	80%
C&EDB-2F1080	E&M Installation - FS Plant Rooms - 2/F	90	80%
C&EDB-2F1100	E&M Installation - Elv Plant Rooms - 2/F	90	65%
3/F		00	0070
C&EDB-3F1010	E&M Installation - 1st fix - 3/F	30	95%
C&EDB-3F1020	E&M Installation - 2nd fix - 3/F	30	75%
C&EDB-3F1030	E&M Installation - Final fix - 3/F	30	60%
C&EDB-3F1060	E&M Installation - Electrical Plant Rooms - 3/F	84	75%
C&EDB-3F1080	E&M Installation - MVAC Plant Rooms - 3/F	84	70%
C&EDB-3F1100	E&M Installation - FS Plant Rooms - 3/F	80	90%
C&EDB-3F1120	E&M Installation - PD Plant Rooms - 3/F	60	60%
Roof			
C&EDB-RF1010	E&M Installation - 1st fix - Roof	30	60%
C&EDB-RF1020	E&M Installation - 2nd fix - Roof	25	30%
C&EDB-RF1030	E&M Installation - Final fix - Roof	20	10%
Lift Installation			
C&EDB-LF1030	Testing & commissioning	12	100%
C&EDB-LF1040	Final adjustment, Submission of Form LE5 & EMSD processing	30	50%
C&EDB-LF1050	Issuance of lift use permit	0	0%
Testing and Commissioning	g		
C&EDB-TC1000	T&C for Subcircuit Power On	16	0%
	T&C for DG Licence		
C&EDB-TC1010		6	0%
C&EDB-TC1020	Equipment Start-up T&C for FSI	6	0%
C&EDB-TC1023	Individual E&M System T&C for FSI	33	0%
C&EDB-TC1025	Intergrated T&C for FSI	6	0%
		0	0%
Statutory Inspections and a	approvals		
C&EDB-SI1020	DG Inspection by FSD	36	0%
C&EDB-SI1030	Obtain DG Licence	0	0%
C&EDB-SI1040	Submit WWO46 Part IV for PD	0	0%
C&EDB-SI1050	Submit WWO46 Part IV for FS	0	100%
C&EDB-SI1060	WSD inspection of Plumbing Installation (PL)	4	0%
C&EDB-SI1070	WSD inspection of Plumbing Installation (FS)	4	0%
C&EDB-SI1080	Water Samples Test	24	0%
C&EDB-SI1090	Obtain Water Certificate and water supply connection - FS	4	0%
C&EDB-SI1100	Obtain Water Certificate and water supply connection - PL	4	0%
C&EDB-SI1110	Final Submission of Form FSI 314 / 501 to FSD	0	0%
	Works 8 Trees Drotestion		
Key Date 11 - Landscape Soft \	WORKS & ITEES Protection		
Landscape Soft Works			
SL120	Landscape Soft Works at North Side (wet season)	122	68.85%
SL140	Landscape Soft Works at South Side (wet season)	102	15%
3L140	Lanuscape Son Works at South Side (wet season)	102	1370
Trees Protection		41	46.34%
Trees Protection SL203	Protection Existing Trees & Submit Report with Photographic Record		
	Protection Existing Trees & Submit Report with Photographic Record No.14		
SL203	No.14	40	0%
	No.14 Protection Existing Trees & Submit Report with Photographic Record	40	0%
SL203 SL204	No.14 Protection Existing Trees & Submit Report with Photographic Record No.15	40	0%
SL203	No.14 Protection Existing Trees & Submit Report with Photographic Record No.15	40	0%
SL203 SL204 Key Date 8 - All Works for Tunn	No.14 Protection Existing Trees & Submit Report with Photographic Record No.15	40	0%
SL203 SL204 Key Date 8 - All Works for Tunn Petrol Filling Station	No.14 Protection Existing Trees & Submit Report with Photographic Record No.15	40	0%
SL203 SL204 Key Date 8 - All Works for Tunn Petrol Filling Station Structure	No.14 Protection Existing Trees & Submit Report with Photographic Record No.15 anel Comissioning & Opening		
SL203 SL204 Key Date 8 - All Works for Tunn Petrol Filling Station	No.14 Protection Existing Trees & Submit Report with Photographic Record No.15	14	0%
SL203 SL204 Key Date 8 - All Works for Tunn Petrol Filling Station Structure	No.14 Protection Existing Trees & Submit Report with Photographic Record No.15 anel Comissioning & Opening		
SL203 SL204 Key Date 8 - All Works for Tunn Petrol Filling Station Structure PS140	No.14 Protection Existing Trees & Submit Report with Photographic Record No.15 Inel Comissioning & Opening Petrol Filling Station Roof	14	0%

ID

CONTRACT NO. HY2017/10

TM-CLKL NORTHERN CONNECTION TUNNEL BUILDINGS, E&M WORKS



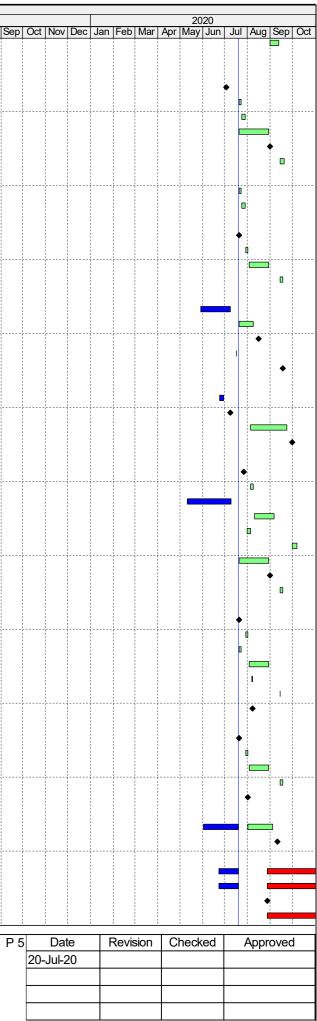
	Activity	Duration (Days)	Duration % Complet
EPS140	T&C	12	0%
statutory Inspections and ap	pprovals		
Administration Building			
ADB-SI1010	Submit WWO46 Part IV for PD	0	100%
ADB-SI1030	WSD inspection of Plumbing Installation (PL)	4	0%
ADB-SI1070	Obtain Water Certificate and water supply connection - PL	4	0%
ADB-SI1120	EMSD examines site acceptance report and acceptance	36	0%
ADB-SI1130	Submit WWO46 part IV for CT plumbing works	0	0%
ADB-SI1140	WSD inspection and water connection for CT plumbing works	6	0%
Maintenance Depot			
MD-SI1060	WSD inspection of Plumbing Installation (PL)	4	09
MD-SI1100	Obtain Water Certificate and water supply connection - PL	4	0%
North Ventilation Buildin	g		
NVB-SI1090	Submit WWO46 Part IV for PD	0	09
NVB-SI1110	WSD inspection of Plumbing Installation (PL)	4	09
NVB-SI1130	Water Samples Test	24	0%
NVB-SI1140	Obtain Water Certificate and water supply connection - PL	4	09
Petrol Filling Station			
PFS-SI1010	T&C of E&M System	6	1009
PFS-SI1030	DG Inspection	18	09
PFS-SI1040	Obtain DG Licence	0	0%
PFS-SI1060	FSD Inspection	42	1009
PFS-SI1070	Obtain Fire Certificate	0	00
Underpass & Plant Room			
VUP-SI1095	Obtain Water Certificate and water supply connection - FS	4	100
VUP-SI2000	Final Submission of Form FSI 314 / 501 to FSD	0	100
VUP-SI2010	FSD Inspection	42	00
VUP-SI2020	Obtain FSI Certificate FS 172	0	09
Toll Control Building & To	Il Collector Subway		
TCB-SI2000	Submit WWO46 Part IV for PD	0	00
TCB-SI2020	WSD inspection of Plumbing Installation (PL)	4	09
TCB-SI2030	WSD inspection of Plumbing Installation (FS)	4	1009
TCB-SI2040	WaterSamplesTest	24	00
TCB-SI2045	Obtain Water Certificate and water supply connection - FS	4	00
TCB-SI2050	Obtain Water Certificate and water supply connection - PL	4	00
TCB-SI3010	EMSD examines site acceptance report and acceptance	36	00
TCB-SI3020	Submit WWO46 part IV for CT plumbing works	0	09
TCB-SI3030	WSD inspection and water connection for CT plumbing works	4	09
Satellite Control Building			
SCB-SI1040	Submit WWO46 Part IV for PD	0	00
SCB-SI1060	WSD inspection of Plumbing Installation (PL)	4	00
SCB-SI1070	WSD inspection of Plumbing Installation (FS)	4	09
SCB-SI1080	Water Samples Test	24	09
SCB-SI1090	Obtain Water Certificate and water supply connection - FS	1	09
SCB-SI1100	Obtain Water Certificate and water supply connection - PL	1	09
SCB-SI1130	Obtain FSI Certificate FS 172	0	09
South Ventilation Building	g		
SVB-SI1090	Submit WWO46 Part IV for PD	0	09
SVB-SI1110	WSD inspection of Plumbing Installation (PL)	4	09
SVB-SI1130	WaterSamplesTest	24	09
SVB-SI1140	Obtain Water Certificate and water supply connection - PL	4	09
SVB-SI2020	Obtain FSI Certificate FS 172	0	09
Tunnel			
TNL-10TC2010	FSD inspection & re-inspection	42	30%
TNL-10TC2020	Obtain Fire Certificate	0	09
hers Works for Road Ope	ning		
OW120	Hard Landscaping Works & Irrigation Systems	96	0%
OW130	Street Furniture	96	09
OW135	All T&C Completed	0	09
OW140	Toll Collection System Test	70	0%

ID

	20	18	A	0	0.4	NI	Dee		E.L		A		20)19	Aug	0
мау	Jun	Jui	Aug	Sep	Oct	NOV	Dec	Jan	Feb	Mar	Apr	мау	Jun	Jui	Aug	Sep
	1												1 1 1 1			
	1												1			1
	1															
													1			
	1 1 1 1 1		1										1 1 1 1			1 1 1 1
	1												1 1 1 1			1
·																
	1															
	1															
	1												8 8 8 8			8 8 8 8
	1												1 1 1 1	1		1
	1															
	1															
													1 1 1			1
	1															
	8 8 8 8 8 8 8 8 8 8 8 8 8 8 8 8 8 8 8		1										8	1		8
		-											5 5 5 5	1		1 1 1 1
	1															
	1												- 5 5 5	1		1
	1	1											- 1 1 1	1		1
	1	1											- - - - - - - - - - - - - - - - - - -	1		1
	1	1	1										1 1 1 1	1		1
1																

CONTRACT NO. HY2017/10

TM-CLKL NORTHERN CONNECTION TUNNEL BUILDINGS, E&M WORKS



	Activity	Duration	Duration %			
		(Days)	Complete	2018	2019	2020
				May Jun Jul Aug Sep Oct Nov	Dec Jan Feb Mar Apr May Jun Jul Aug Sep Oct Nov De	ec Jan Feb Mar Apr May Jun Jul
OW145	ELV System Test	70	32%			
OW155	Interfacing T&C with C5	70	80%			

CONTRACT NO. HY2017/10

TM-CLKL NORTHERN CONNECTION TUNNEL BUILDINGS, E&M WORKS

P 6	Date	Revision	Checked	Approved
	20-Jul-20			